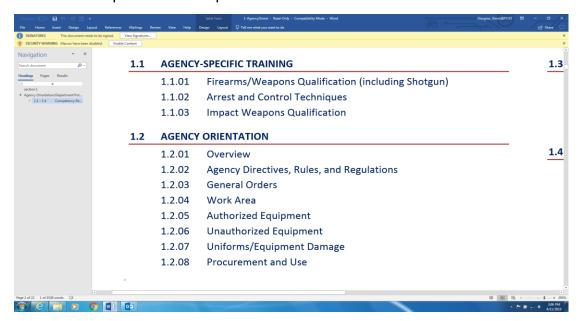
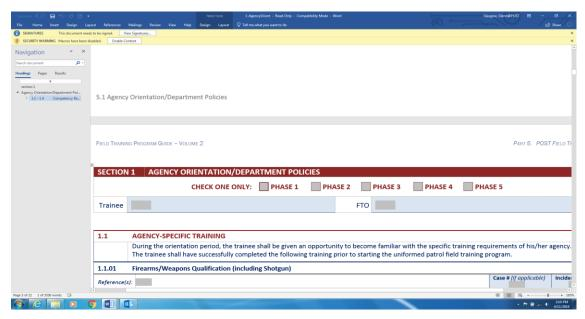
VOLUME 2:

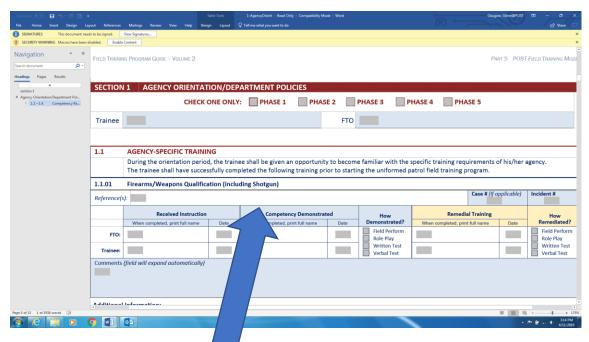
Volume 2 is divided into eighteen chapters. The first seventeen contain the minimum core competencies the trainee must demonstrate to successfully complete the POST approved FTP. Chapter eighteen is for agency specific training needs that were not covered in the first seventeen chapters. Each chapter can be downloaded from the POST Field Training Program webpage and is in a fillable format. The chapters are divided into topics and subtopics.



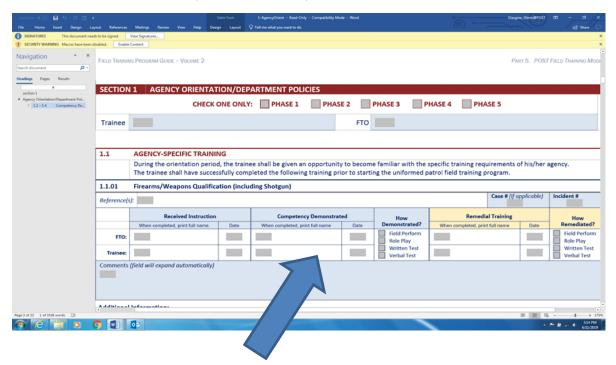
When you scroll down into the topics and subtopics, you will see boxes at the top to either indicate which phase this training will occur, or it can be left blank for the FTO to complete once that block of instruction has been covered and demonstrated. Below these boxes are spaces for the trainee's name and the FTO's name.



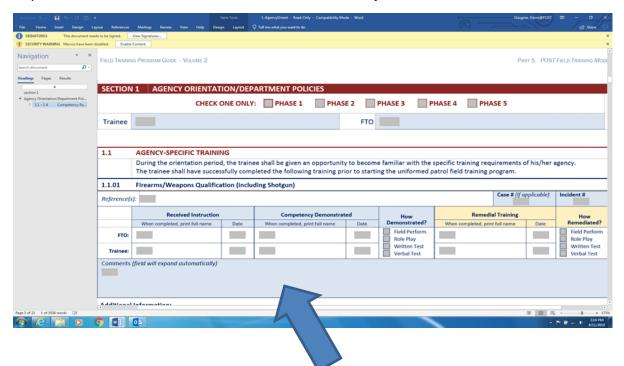
Once you get into the competency requirements, the document will give you the ability to insert department specific policies and/or procedures as well as agency specific training details.



The "Reference" box should be left blank. This box is intended for the FTO to document a trainee's activity during their patrol shifts. The FTO can note citation numbers, case numbers, or CAD numbers.

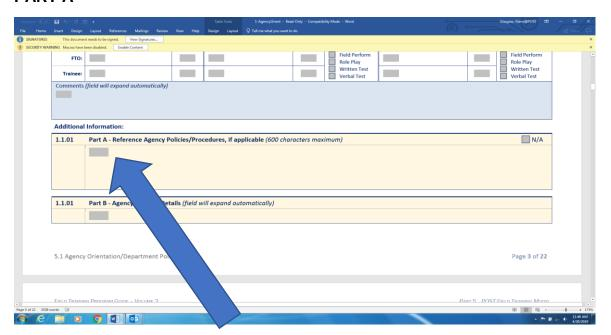


These boxes are for the FTO and trainee to sign off on the sub-topics once the information has been verbally discussed and physically demonstrated. Agency can opt to print out the manual in full or store it electronically.



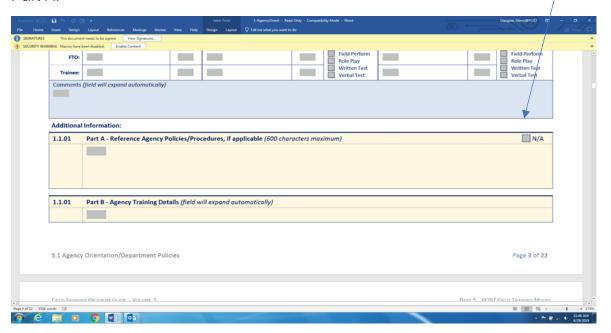
The comments field should be left blank. This is another area where the FTO can document the trainee's performance.

PART A

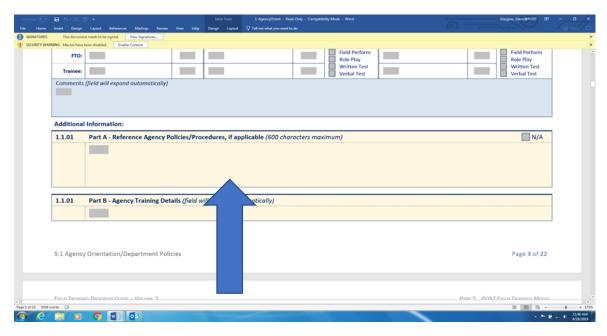


Part A is for Department policies specifically related to the sub-topic when the trainee is asked to know a specific policy. (HINT: If your agency uses Lexipol, it would be easier to merely place the title of the policy versus the policy number. If Lexipol changes its policy numbering, you will be required to submit a modification letter updating the policy number changes).

If the sub-topic asks for the trainee to demonstrate knowledge or skill, there is no need to insert a policy number; you can simply check the N/A box in the upper right corner of Part A.

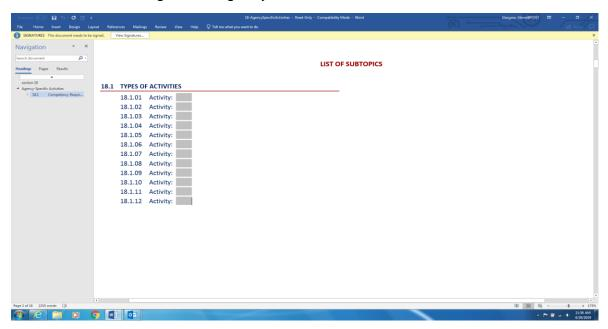


PART B

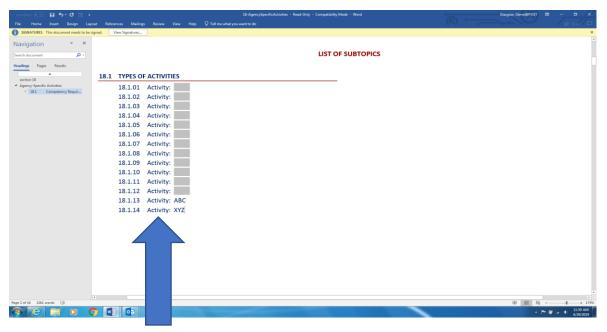


Part B is for agency specific training material. Examples of agency specific training material would include briefing bulletins, specific agency response training, county specific response training, penal codes, vehicle codes, municipal codes, etc...

This will take you through all 17 chapters which contain the minimum core competencies. If there are policies that were not covered in the first 17 chapters, there is an opportunity to put in agency specific information in chapter 18. This chapter can be as short or as long as the agency needs.



As you add activities to be covered, simply add the title beginning at 18.1.01. If you need more than the 12 listed spaces, simply cut and paste one of the boxes and renumber (18.1.13) and complete the activity or policy title.



Just continue to cut and paste until you reach the desired number. In the body of the chapter, you will do the same thing. Highlight a sub-topic box in its entirety, copy the box, add two spaces between the last box and then paste and re-number.